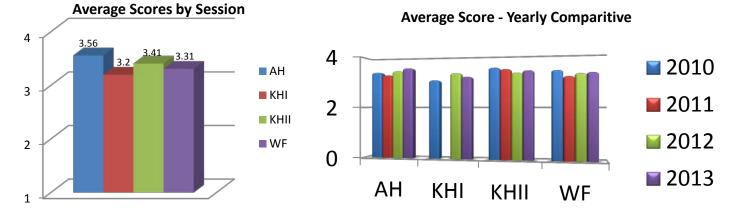
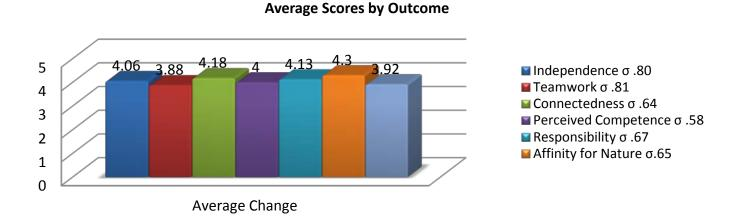
2013 GG Program Outcomes

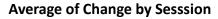
Summary Report

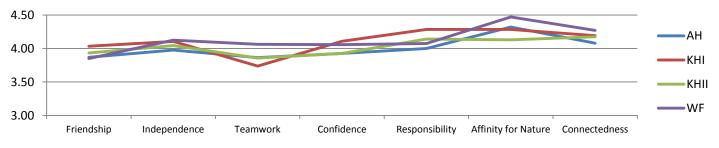
Younger Camper Survey (Grades 2-5)



Basic Older Camper (Grade 6-8)

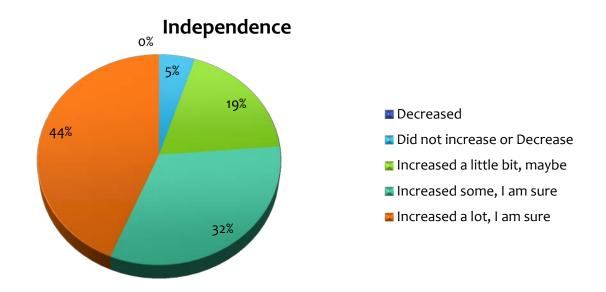






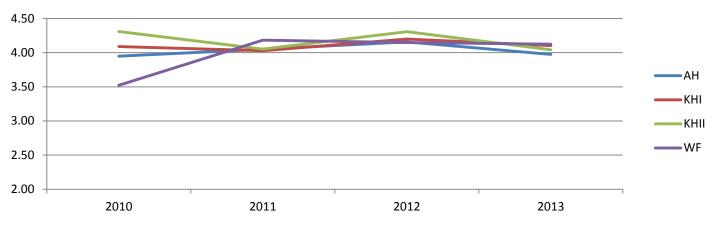
- World Friendship had the greatest effect on campers
- The average change in each outcome increases by year at camp
- Girls rated slightly higher than boys in every outcome (4 Years Now)
- Satisfaction Results (Scale 1-10): Mean 9.34 σ .90

<u>What else should we know?</u> "Keep camp the same" or "It's perfect the way it is." **38%**

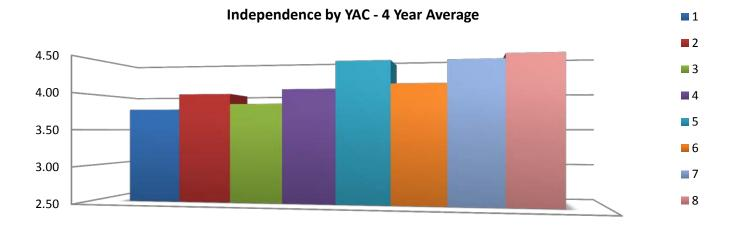


Mean: 4.06 σ.80

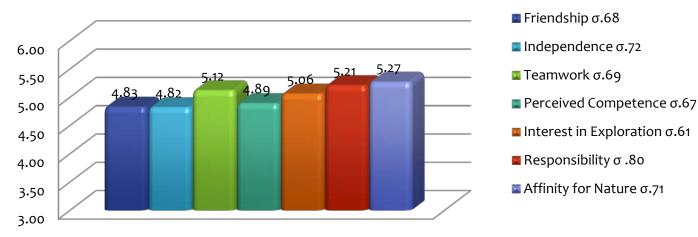
- Error in last 4 years of data analysis as a result of an error in the ACA Analysis Spreadsheet
- 95% felt that camp helped increase their independence (Even)
- Females score consistently higher than males (4 year average)
- ACA Normative Values: 60-70th Percentile



Average of Independence by Sesssion

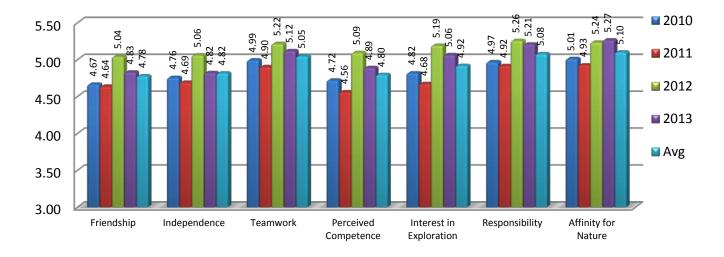


Detailed Older Camper Survey (Grades 8-11)

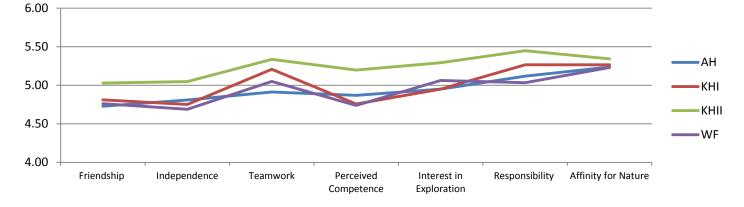


Average "Change" by Outcome

Average "Change" by Outcome - Yearly Analysis

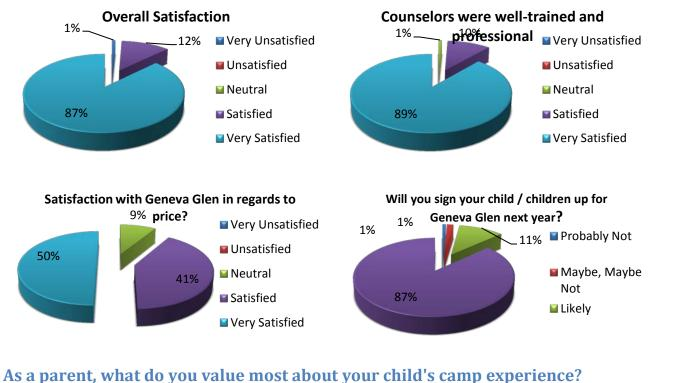


Average of "Change" by Session - 2013



- Girls rated slightly lower than boys in both change and status (.2% change, .9% status)
- Knighthood II has the highest effect on campers
- Satisfaction Results (Scale 1-10): Mean 9.67 σ .54

Parent Satisfaction Survey & Feedback



As a parent, what do you value most about your child's camp experience?



What were your campers' favorite activities & areas this summer?

